





After impression material has set remove impression from mouth picking up the impression transfers

Snap analogs into the impression transfers





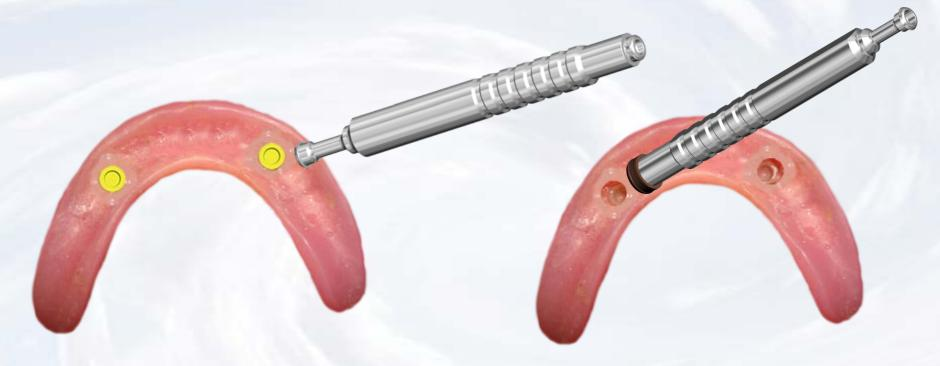




Process the denture



Overdenture Laboratory Technique with Super Snap (Optional)



Remove the insert you want to change with the sharp point of the removal instrument

Place the insert with the desired retention into the denture with the opposite side of the removal instrument

